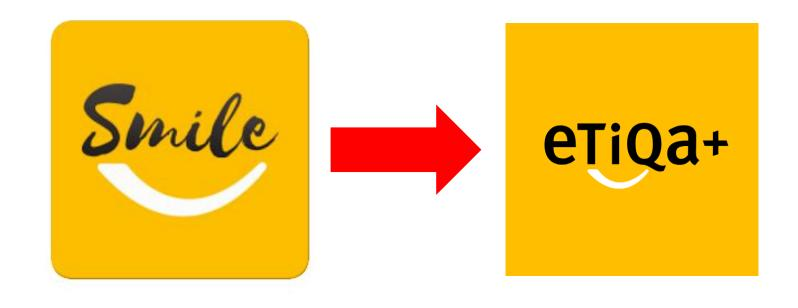
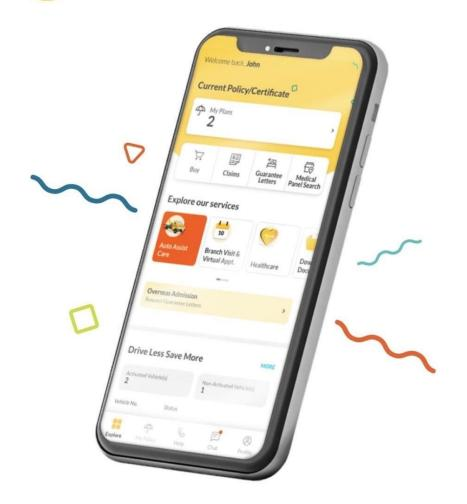
### The Etiqa + App











# eTiQa+ Mobile App & Admission to Panel Hospital



#### Welcome to Etiqa+

Featuring a cool new look and improved convenient features to provide you with an even better experience.



**View Annual Limit & Room Entitlement** 

**Locate Panel Hospitals** 

Real-time Guarantee Letter (GL) Status

**Submission of Reimbursement Claims** 

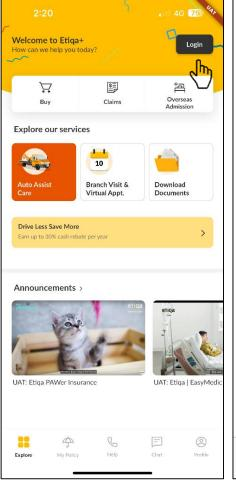
**View GL & Claims Records** 

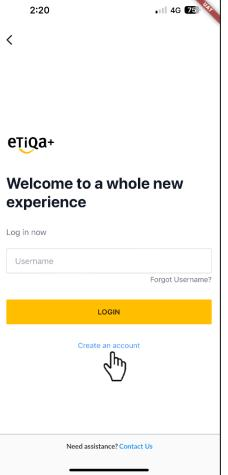
**View Admission & Discharge Process Guide** 

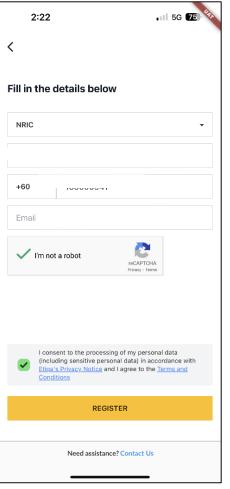
#### Step 1

eTiQa Family Takaful

- Download the eTiQa+ from the App Store, Play Store, or Huawei App Gallery.
- In order to Log in or Sign Up, you may tap on Login.
- It will direct you to the Login page
- If you are a first-time user, you are required to tap on **Create an account**.





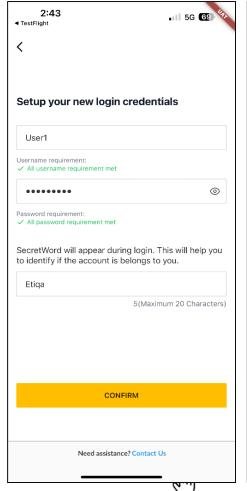


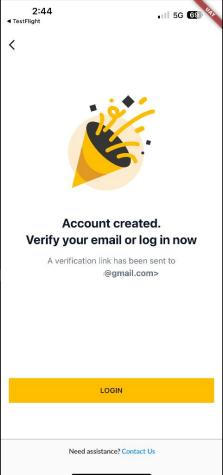
2:28	,11 5G (7E)
<	
	***
<b>We've send an OTP code to</b> +60 16 600 ****	
OTP Code	
	Didn't receive it? RESEND OTP
	VERIFY
	EDIT PHONE NUMBER
١	Need assistance? Contact Us

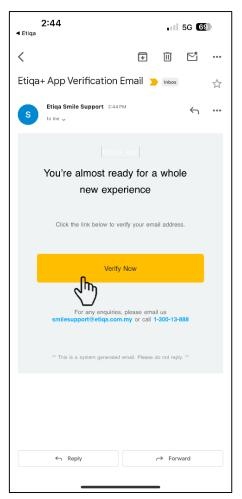
#### Step 2

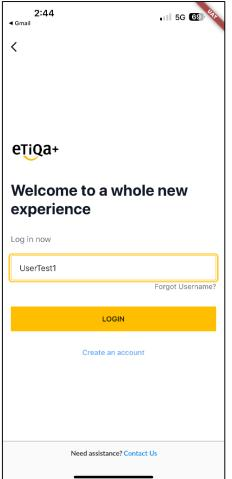
eTiQa Family Takaful

- You may setup your new login credentials, such as username, password, and secret word
- Thereafter login to your email for verification
- You may then login eTiQa+ using your username and password



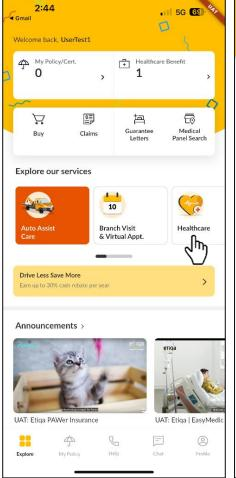


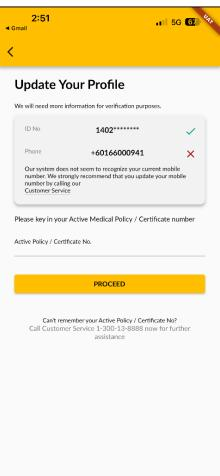


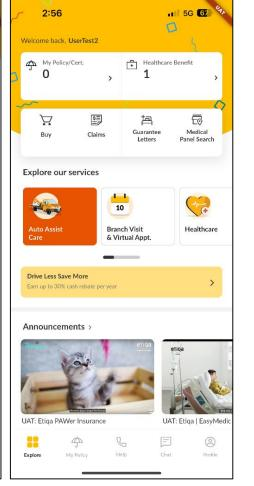


#### Step 3

- Click on Healthcare
- Key in your Policy/Contract No
- Upon validation, you will be able to access Healthcare Module











#### **POLICY NUMBER:**

1) 1/4/2021 – 31/3/2022 **TGWH001029** 

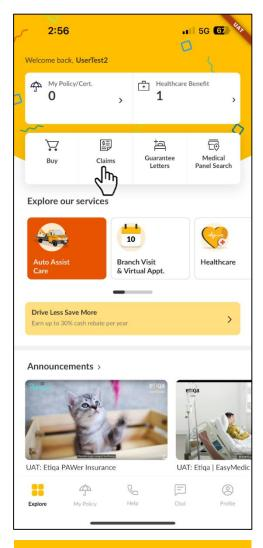
2) 1/4/2022 - 31/3/2023 **TGWH001132** 

3) 1/4/2023 - 1/3/2024 **TGWH001217** 

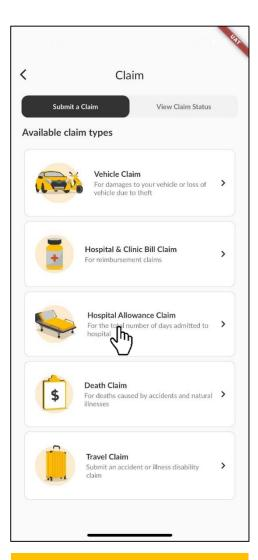
4) 1/4/2024 - 1/3/2025 **TGWH001403** 

#### Navigating the eTiQa+ for Healthcare Users

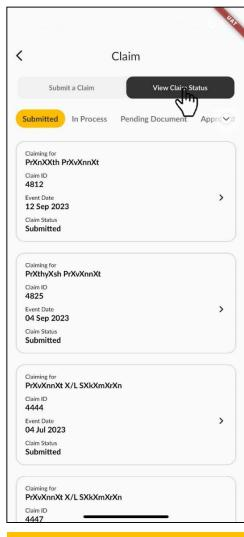




Click **Claims** for claim submission



Click to submit medical claim/ Government Hospital Cash Allowance

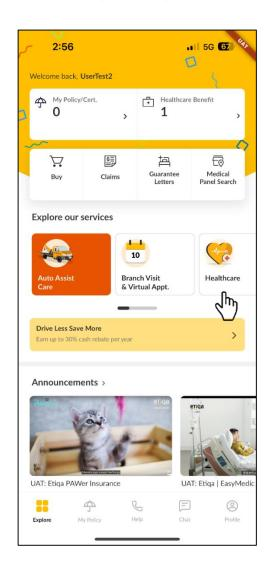


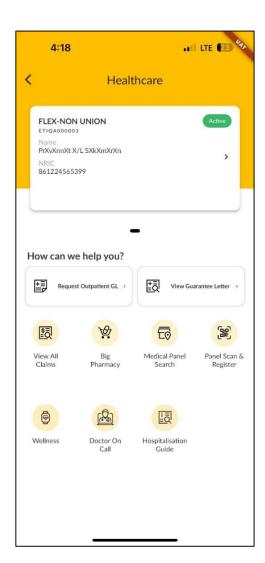
Click to view Claim Submission Status Student to submit the following documents via eTiQa+ within 30 days from discharge date:
Completed Medical Claim Form

- Original Bill(s) (with complete medication breakdown if the bill is above RM 500)
- ☐ Original Receipt(s) Indicate
  Submitted to Etiqa in Blue
  Pen
- ☐ Complete statement of Medical Examiner (Medical Report)
- □ All Investigation Report(s) (e.g lab report, x-ray, MRI) if any
- ☐ Copy of Passport

#### Navigating the eTiQa+ for Healthcare Users







- Click to view covered member's. Annual Limit
   & Room Entitlement
- Click to view real-time Guarantee Letter (GL) status
- Click to navigate nearest Panel Providers

#### Admission Guarantee Letter (GL) process





Student goes to Panel Hospital.

Download eTiQa+ App to navigate to the nearest Panel Hospital



At admission counter, student informs he/she is covered by Etiqa & present:

- 1) NRIC/Passport
- 2) Sign on Guarantee Letter (GL) request form
- 3) Pay admission deposit if required by hospital



Hospital will process the Admission Guarantee Letter (IGL) request and upload the request to Etiqa Healthcare (EHC) via Etiqa's Provider Portal once doctor have filled up the GL request form.



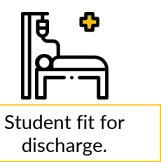
- ✓ EHC will check validity of the policy/ certificate, medical condition and policy/ certificate terms and conditions.
- ✓ EHC to issue the admission GL (IGL), if case is coverable within 30 minutes upon receiving complete documents.
- ✓ If the case is not coverable, a Decline Guarantee Letter will be issued. Student to pay and file the claim for reimbursement consideration.
- ✓ Hospital will be able to track GL status and download GL from the Provider Portal.

Student to proceed with admission.



#### Discharge Guarantee Letter (GL) process





Hospital will process the Final Guarantee Letter (FGL) request and upload the request to Etiqa Healthcare (EHC) via Etiqa's Provider Portal once the below documents are ready:-

- ✓ Final bill
- ✓ All investigation reports
- √ Final Diagnosis





- Upon receiving the FGL Request, EHC to review/assess final bill and issue Final GL (FGL) within 45 minutes upon receiving complete documents.
- ✓ FGL issued will state the covered/ non -covered amount which need to be borne by member.
- ✓ Hospital will be able to track GL status and download GL from the Provider Portal.

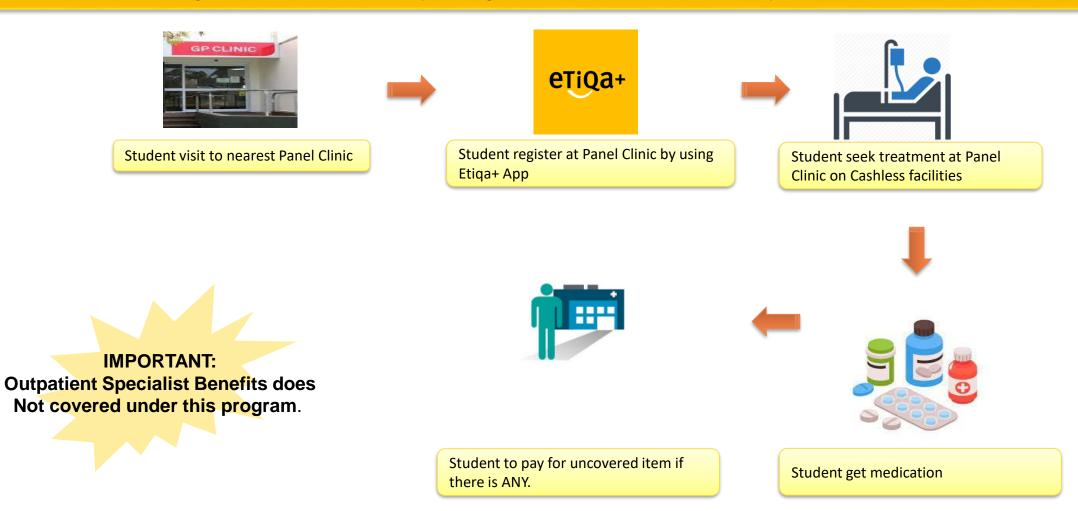


Any non-covered amount will be deducted from the admission deposit paid.

Student can be discharged home.

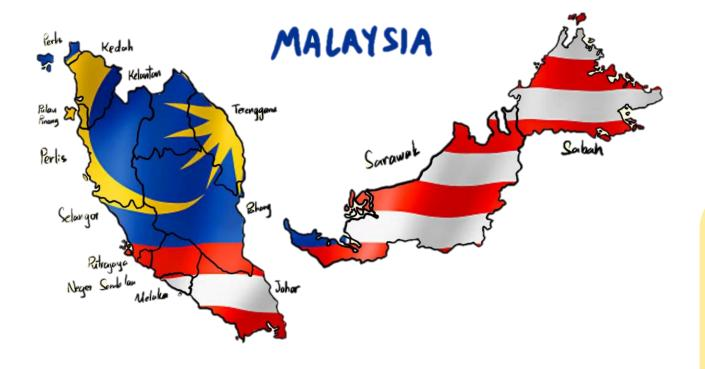


#### Visitation at Etiqa Panel Clinic (Outpatient Clinical GP)





#### NON CLAIMABLE HOSPITAL



The accessible number of Etiqa Panel Hospitals nationwide are more than **140 Hospitals** 

Note: Treatment or hospitalization at the following hospitals are <u>not</u> <u>claimable</u> under your Group Hospital and Surgical plan:

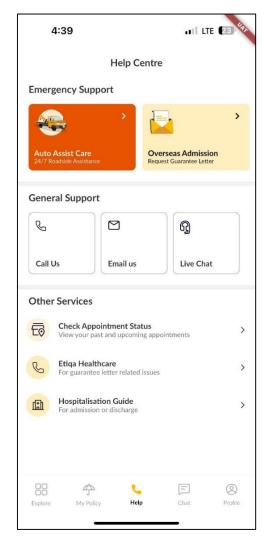
#### 8 Non Claimable Hospitals as below:

- Prince Court Medical Centre Sdn Bhd
- KPJ Kajang Specialist Hospital
- KPJ Ampang Puteri Specialist Hospital
- Hospital Pantai Mutiara
- Damansara Specialist Hospital
- Gleneagles Kuala Lumpur
- KPJ Penang Specialist Hospital
- Gleneagles Medical Centre, Penang



#### **Technical Support and 24 Hours Call Center**





Any enquiry on eTiQa+ <a href="mailto:etiqamysupport@etiqa.com.my">etiqamysupport@etiqa.com.my</a>



## Thank You